RESEARCH





Household beliefs about malaria testing and treatment in Western Kenya: the role of health worker adherence to malaria test results

Indrani Saran^{1*}, Elisa M. Maffioli², Diana Menya³ and Wendy Prudhomme O'Meara^{1,3,4}

Abstract

Background: Although use of malaria diagnostic tests has increased in recent years, health workers often prescribe anti-malarial drugs to individuals who test negative for malaria. This study investigates how health worker adherence to malaria case management guidelines influences individuals' beliefs about whether their illness was malaria, and their confidence in the effectiveness of artemisinin-based combination therapy (ACT).

Methods: A survey was conducted with 2065 households in Western Kenya about a household member's treatment actions for a recent febrile illness. The survey also elicited the individual's (or their caregiver's) beliefs about the illness and about malaria testing and treatment. Logistic regressions were used to test the association between these beliefs and whether the health worker adhered to malaria testing and treatment guidelines.

Results: Of the 1070 individuals who visited a formal health facility during their illness, 82% were tested for malaria. ACT rates for malaria-positive and negative individuals were 89 and 49%, respectively. Overall, 65% of individuals/ caregivers believed that the illness was "very likely" malaria. Individuals/caregivers had higher odds of saying that the illness was "very likely" malaria when the individual was treated with ACT, and this was the case both among individuals not tested for malaria [adjusted odds ratio (AOR) 3.42, 95% confidence interval (CI) [1.65 7.10], P = 0.001] and among individuals tested for malaria, regardless of their test result. In addition, 72% of ACT-takers said the drug was "very likely" effective in treating malaria. However, malaria-negative individuals who were treated with ACT had lower odds of saying that the drugs were "very likely" effective than ACT-takers who were not tested or who tested positive for malaria (AOR 0.29, 95% CI [0.13 0.63], P = 0.002).

Conclusion: Individuals/caregivers were more likely to believe that the illness was malaria when the patient was treated with ACT, regardless of their test result. Moreover, malaria-negative individuals treated with ACT had lower confidence in the drug than other individuals who took ACT. These results suggest that ensuring health worker adherence to malaria case management guidelines will not only improve ACT targeting, but may also increase patient/ caregivers' confidence in malaria testing and treatment.

Keywords: Malaria, Household beliefs, Targeting, Rapid diagnostic tests, Artemisinin-combination therapy, Treatment-seeking behavior, Case management

*Correspondence: indrani.saran@duke.edu

¹ Duke Global Health Institute, Duke University, 310 Trent Drive, Durham, NC 27701, USA

Full list of author information is available at the end of the article



© The Author(s) 2017. This article is distributed under the terms of the Creative Commons Attribution 4.0 International License (http://creativecommons.org/licenses/by/4.0/), which permits unrestricted use, distribution, and reproduction in any medium, provided you give appropriate credit to the original author(s) and the source, provide a link to the Creative Commons license, and indicate if changes were made. The Creative Commons Public Domain Dedication waiver (http://creativecommons.org/ publicdomain/zero/1.0/) applies to the data made available in this article, unless otherwise stated.

Background

Over the past 15 years, global malaria mortality has declined by 48% largely due to expanding coverage of effective malaria control interventions such as insecticide-treated bed nets, indoor-residual spraying, and artemisinin-based combination therapy (ACT) [1, 2]. The health benefits of these tools, however, often depend on people's decision to use them and to do so appropriately [3, 4]. Understanding individuals' subjective expectations about their illness, about the accuracy of diagnostic technologies, and about the effectiveness of treatment could provide insight into the uptake and use of medications such as artemisinin-based combinations [5].

Most countries with *Plasmodium falciparum* adopted ACT as the first-line treatment for malaria between 2001 and 2008 [6]. While ACT is very effective in treating the disease, the artemisinin-based combinations are often used to treat febrile illnesses that are not malaria [7, 8]. This may delay appropriate treatment for the illness, waste valuable drugs, and also increases the risk of parasites developing resistance to ACT [9, 10].

The widespread overuse of ACT is partly explained by the fact that many febrile individuals are presumptively treated for malaria based on symptoms and do not receive a malaria diagnostic test [7, 11]. Since 2010, when the World Health Organization recommended that all suspected malaria cases receive a confirmed diagnosis before ACT, testing rates in the public health sector have increased dramatically [12]. However, in many contexts, health workers continue to treat individuals who test negative with anti-malarial drugs [13, 14]. In addition, between 30 and 70% of all anti-malarials are distributed in private pharmacies and drug stores where diagnostic testing is rare [15, 16]. Therefore, there has been growing interest in expanding malaria diagnostic testing to private drug shops [17–20]. This has become increasingly feasible due to the commercial availability of malaria rapid diagnostic tests (RDTs), which have simplified malaria testing and provide very accurate results [21, 22].

In order for testing in private drug shops to improve ACT targeting, individuals who suspect malaria need to both choose to get tested and to treat according to the test result. These decisions are likely influenced not only by the relative costs of testing and treatment, but also by perceptions about the accuracy of a malaria diagnostic test [4, 23]. While qualitative studies have examined community attitudes towards testing, there is little evidence on how people learn about the benefits of malaria testing [24–26]. This study hypothesized that individuals' experiences at formal health facilities influences their beliefs about malaria testing and treatment. The analysis investigates how health workers' adherence to malaria case management guidelines is associated with individuals' (or their

caregivers) beliefs about the likelihood their illness was malaria, and their beliefs about the effectiveness of ACT.

Methods

Study context and population

The study used data from a survey conducted with 2065 households randomly sampled within 34 community units (which consists of approximately 1000 households each) in two sub-counties in Western Kenya: Bungoma East and Kiminini. The survey, conducted between June and November 2015, served as the baseline for a randomized controlled trial examining the public health impact of expanding malaria testing in communities, described in more detail elsewhere [27].

Malaria is highly endemic in this region with peaks in transmission during the rainy seasons (March through May and October through December) [28]. At the time of data collection, malaria diagnostic testing was primarily available at formal health facilities. In the public sector, malaria diagnostic tests were supposed to be free for children under the age of five but there was a fee for older children and adults (the median reported cost for malaria tests in our survey was 50 Kenyan shillings or approximately USD 0.50). ACT was free at public health facilities and available at subsidized prices at private facilities including informal sector drug shops (an adult dose cost between 100 and 120 Kenyan shillings, equivalent to USD 1–1.20) [29, 30].

Data

The inclusion criteria for the survey was that at least one member of the household had a fever or malaria-like illness in the past four weeks. Survey respondents were individuals who were 18 years or older or the sick individual's primary caregiver if he/she was younger than 18. The survey collected demographic information about the household, the respondent, and the sick individual.

Individuals/caregivers were asked if they sought any treatment for the illness, the primary and secondary treatment sources, whether a malaria diagnostic test was performed, the test result, and whether any drugs were taken for the illness.

Several questions in the survey were designed to assess respondents' beliefs about testing and treatment. These beliefs were elicited using a five-point Likert scale from "very unlikely" to "very likely". In order to measure confidence in malaria testing, respondents were asked about the likelihood that a malaria test result is correct if a febrile patient tests positive and, separately, if a febrile patient tests negative. Individuals who were treated with ACT were asked about the effectiveness of ACT in treating malaria. All respondents were also asked about the likelihood that the individual's illness was malaria. The surveys were administered verbally by trained interviewers in either Kiswahili or English according to the preference of the respondent. Most questions were open-ended, however the survey included a set of precoded answers as well as the option "other" for responses that the interviewer believed did not fit into any of the previously coded answer choices. In the analysis, responses provided in the "other" category were examined and, if appropriate, re-categorized into one of the previously coded responses.

Analytical approach

Since the goal was to investigate how respondents' beliefs about testing and treatment were associated with health workers' adherence to malaria case management guidelines, all analyses were limited to individuals who, during the course of the illness, had visited either a public or private health facility. The analysis first examined whether the sick individual was tested for malaria and treated according to the test result. The second step was to test the association between individuals/caregivers' beliefs about malaria likelihood and the sick individuals' test status and ACT use. The last analysis focused on the variation in ACT-takers' confidence in ACT by the sick individuals' test status.

Health workers' adherence to case management guidelines were based on respondents' reports of whether the sick individual was tested for malaria, their test result, and whether they were treated with ACT. A sick individual was defined as having been treated with ACT if the respondent said they took an ACT medicine or the brand name of the drug they took indicated it was an artemisinin-based combination (such as "Coartem" or "Lumartem"). In order to verify these self-reports on testing and treatment, the interviewer asked to see the record for the test result if it was available and also asked to see the packaging of the anti-malarial that was taken. The robustness of the main results was tested by limiting the sample only to individuals who had a record for their test result and for whom the ACT package was observed.

Individual/caregiver beliefs about malaria likelihood were split into two categories: those who believed that it was "very likely" that the patient's illness was malaria and everybody else ("very likely" was the most common response). All other measures of respondent beliefs were similarly dichotomized.

The results section presents graphs to show how ACT use, and confidence in ACT, varies with the sick individual's test status (not tested, tested negative, tested positive). Logistic regressions were used to test whether the graphical relationships were statistically significant and to control for other factors that evidence from the literature suggests might influence the outcomes and might also be associated with an individual's test status [31-35]. These factors included the sick individual's age and gender, the education level of the respondent, the wealth quintile of the household, and the distance of the household to the closest health facility (the models showing the coefficients on the control variables are presented in Additional files 1, 2).

A respondent was defined as having some primary education if they completed part of, or all of, primary school (but had no further education) and some secondary education if they had any education beyond primary school. Households were assigned to wealth quintiles using a polychoric principal component analysis of housing characteristics and household ownership of durable assets and farm animals [36]. Household distance to the nearest government health facility was based on self-reported travel time (in minutes).

In all regressions, standard errors were adjusted for clustering at the community unit level (there were 34 community units). Analyses were conducted using Stata/SE version 14 (StataCorp, College Station, TX, USA) [37].

Results

Sample characteristics

A total of 3866 households were visited, 2065 (53%) of which met the survey inclusion criteria of having a household member who had a fever or malaria-like illness in the four weeks prior to the visit. Among the 2065 households included in the survey, 2007 (97%) had febrile individuals who had taken an action for their illness (this included having taken medicines at home). Table 1 presents summary statistics on the analysis sample—the 53% of sick individuals (1070/2007) who had visited a formal health facility. Approximately 28% of individuals were under the age of five. Survey respondents were on average 40 years old, 85% were female, and 96% had some education. While 91% of households owned a mobile phone, only 20% had electricity.

More than 60% of individuals had taken multiple actions for their illness. Approximately 73% of individuals had sought care in a public health facility, 30% had visited a private clinic and 36% had visited a drug shop or pharmacy. Among the 82% of individuals who were tested for malaria, 83% reported a positive test result. Consistent with testing being primarily available at public and private health facilities, more than 99% of individuals who were tested for malaria reported being tested at a formal health facility.

Overall, 80% of sick individuals who visited a health facility were treated with ACT and 85% were treated with any type of anti-malarial drug (including artemisininbased combinations). Among those who were tested for malaria, 54% had a record for their test result that was

	Individuals who ever visited formal health facility ($N = 1070$)			
	Mean \pm SD	N (%)	Total non-missing observations	
A. Characteristics of patient				
Age	19 ± 19		1070	
Patient under 5		295 (28)	1070	
Female		650 (61)	1070	
B. Characteristics of respondent				
Age	40 ± 14		1070	
Female		907 (85)	1070	
No education		44 (4)	1070	
Some primary education		592 (55)	1070	
Some secondary education		434 (41)	1070	
C. Characteristics of household				
Has electricity		212 (20)	1069	
Owns mobile phone		978 (91)	1069	
Owns land		974 (91)	1069	
Number of household members	6.6 ± 2.6		1070	
Time to nearest health facility (min)	26 ± 15		1049	
D. Treatment-seeking for febrile illness				
Took more than one action for illness		653 (61)	1070	
Ever visited public sector		778 (73)	1070	
Ever visited private clinic		324 (30)	1070	
Ever visited drug shop/pharmacy		384 (36)	1070	
E. Malaria testing and treatment				
Tested for malaria		875 (82)	1067	
Among those tested				
Tested with microscopy		448 (51)	875	
Tested with RDT		340 (39)	875	
Don't know/don't remember test type		87 (10)	875	
Tested at formal health facility		871 (100)	875	
Tested positive		720 (83)	871	
Record observed for test result		474 (54)	875	
Took ACT		853 (80)	1069	
ACT packaging observed		390 (46)	853	
Took other anti-malarial drug		215 (20)	1069	
Took any anti-malarial drug (including ACT)		912 (85)	1069	

Table 1 Summary statistics of demographic characteristics and treatment behavior

Individuals who visited each treatment location during their illness (public sector, private sector, drug shop/pharmacy) may have also taken other treatment actions

observed by the interviewer. For those who reported taking ACT, 46% had the drug packaging available and the type of drug was verified by the interviewer.

Table 2 shows the distribution of responses to the Likert-scale beliefs questions about the illness, about testing and about treatment. When individuals/caregivers were asked about the illness, 65% said it was "very likely" that it was malaria. Regarding malaria testing, 84% of respondents said that a positive malaria test was "very likely" to be correct but only 30% said the same about a negative malaria test. Among ACT-takers, 72% believed that the drug was "very likely" to be effective in treating malaria.

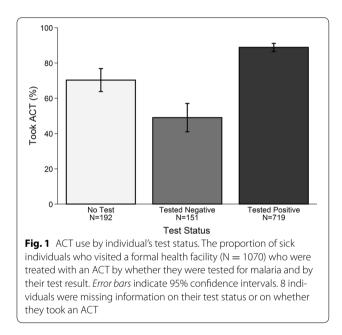
Adherence to malaria case management guidelines

Figure 1 presents testing and treatment rates for individuals who visited a formal health facility. Approximately 18% (192/1062) of individuals were not tested for malaria and, among these individuals, 70% were treated with an artemisinin-based combination. ACT rates for malariapositive individuals and malaria-negative individuals were 89 and 49%, respectively. ACT use was associated with the individuals' test status: when compared to individuals not tested for malaria, individuals who tested positive had 3.41 times the adjusted odds of being treated with an ACT (95% CI [2.23 5.21], P < 0.001), while the

Table 2 Summary of responses to Likert scale questions on beliefs

	Response to question N (%)				Observations	
	Very unlikely	Unlikely	50–50	Likely	Very likely	
1. How likely is it that the illness was malaria?	11 (1.1)	31 (3.0)	100 (9.5)	223 (21)	687 (65)	1052
2. How likely do you think the malaria drug you take/took is/ was effective?	17 (2.1)	23 (2.8)	41 (5)	148 (18)	594 (72)	823
3. If you have fever and your malaria test is negative, how likely is it that the test is correct	267 (26)	124 (12)	141 (14)	205 (20)	309 (30)	1046
4. If you have fever and your malaria test is positive, how likely is it that the test is correct	12 (1.1)	1 (0.1)	15 (1.4)	145 (14)	885 (84)	1058

Responses for Question 2 are limited to sick individuals who were treated with ACT



odds of receiving ACT was halved among individuals who tested negative for malaria (adjusted odds ratio (AOR) 0.45, 95% CI [0.28 0.71], P = 0.001) (Table 3). The proportions of malaria-positive and malaria-negative individuals treated with ACT were similar irrespective of whether the patient was tested using microscopy or an RDT (Additional file 3).

Beliefs about malaria likelihood

Table 4 displays the association between individuals/ caregivers' beliefs about malaria likelihood and individuals' testing and treatment status. Approximately 35% of individuals who were not tested for malaria and not treated with an ACT (the reference group) said their illness was "very likely" to have been malaria. Individuals with a positive test, who were not treated with an ACT, had significantly higher odds of believing their illness was "very likely" malaria compared to those not tested and not treated with an ACT (AOR 2.75, 95% CI [1.41 5.38],

	Outcome: odds of taking ACT		Outcome: odds respondent believed ACT "very likely" effective in treating malaria		
	OR	AOR	OR	AOR	
	(1)	(2)	(3)	(4)	
A. Tested positive for malaria	3.37** [2.21, 5.15]	3.41** [2.23, 5.21]	1.35 [0.76, 2.42]	1.25 [0.63, 2.50]	
B. Tested negative for malaria	0.41** [0.27, 0.62]	0.45** [0.28, 0.71]	0.33** [0.17, 0.65]	0.29** [0.13, 0.63]	
C. Not tested for malaria	Ref. Group	Ref. Group	Ref. Group	Ref. Group	
Includes controls		Х		Х	
Mean of outcome in reference group	0.7	0.7	0.7	0.7	
P value: $(A = B)$	0	0	0	0	
Number of observations	1062	1041	818	806	

Table shows logistic regression results of the association between test status and ACT use (columns 1 and 2), and beliefs about ACT effectiveness (columns 3 and 4). Columns 3 and 4 are limited to individuals who were treated with ACT. The controls in Columns 2 and 4 include the following: the wealth of the household (defined as the first component from a principal component analysis of household characteristics and assets), the education level of the respondent (no education, some primary education, or some secondary education), the sick individual's age and gender, and the time it takes for the household to travel to the nearest health facility. All coefficients are expressed in terms of odds ratios and 95% confidence intervals are in brackets. Standard errors are adjusted for clustering by community unit. ** P < 0.01

Table 4 Association between malaria beliefs, testing and ACT use

	Outcome: respondent said illness was "very likely" malaria		
	OR	AOR	
A. Tested positive for malaria, not treated with ACT	2.83** [1.45, 5.53]	2.75** [1.41, 5.38]	
B. Tested negative for malaria, not treated with ACT	0.42** [0.22, 0.81]	0.37** [0.18, 0.73]	
C. Not tested for malaria, treated with ACT	3.34** [1.63,6.85]	3.42** [1.65,7.10]	
D. Tested positive for malaria, treated with ACT	6.41** [3.63,11.31]	6.32** [3.62,11.01]	
E. Tested negative for malaria, treated with ACT	1.24 [0.63, 2.48]	1.18 [0.62, 2.25]	
F. Not tested for malaria, not treated with ACT	Ref. Group	Ref. Group	
Includes controls		Х	
P value: $A = D$	0.001	0.003	
P value: $B = E$	0	0	
Proportion believed illness "very likely" malaria in reference group	0.346	0.346	
Number of observations	1046	1025	

Table shows logistic regression results of the association between both test status and ACT use and beliefs about malaria likelihood. The controls in column 2 include the following: the wealth of the household (defined as the first component from a principal component analysis of household characteristics and assets), the education level of the respondent (no education, some primary education, or some secondary education), the sick individual's age and gender, and the time it takes for the household to travel to the nearest health facility. All coefficients are expressed in terms of odds ratios and confidence intervals are in brackets. Standard errors are adjusted for clustering by community unit. ** P < 0.01

P = 0.003) while individuals testing negative who were not treated with ACT had significantly lower odds of saying the same about their illness (AOR 0.37 95% CI [0.18 0.73], P = 0.004).

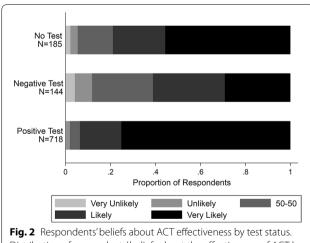
In addition, regardless of test status, individuals/caregivers were more likely to say that the illness was "very likely" malaria when the sick individual was treated with ACT. Among individuals not tested for malaria, ACT use increased the adjusted odds of individuals/caregivers saying that the illness was "very likely" malaria by a factor of 3.42 (95% CI [1.65 7.10], P = 0.001). ACT use also increased the odds of the respondent saying that the illness was "very likely" malaria among sick individuals who tested positive for malaria and sick individuals who tested negative for malaria (Table 4).

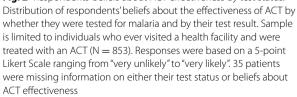
Beliefs about ACT effectiveness

Figure 2 shows how individual/caregivers' beliefs about ACT effectiveness varied by health workers adherence to malaria treatment guidelines. The sample is limited to individuals who ever visited a formal health facility and were treated with ACT. Approximately 70% of individuals who were not tested for malaria said that ACT was "very likely" effective in treating malaria. While there was no statistically significant difference in individual/caregivers' confidence in ACT when individuals tested positive for malaria (AOR 1.25, 95% CI [0.63 2.50], P = 0.522), individuals who tested negative for malaria and were treated with ACT had lower odds of saying that ACT were "very likely" effective in treating malaria (AOR 0.29, 95% CI [0.13 0.63], P = 0.002) (Table 3).

Discussion

The benefits of expanding access to malaria testing will only be realized if suspected malaria cases receive a confirmed diagnosis before treatment. This study has three main results. First, most (>80%) individuals visiting a formal health facility in this context were tested for malaria, and ACT use was associated with the diagnostic test result. Second, individuals'/caregivers' beliefs about





whether their illness was malaria were independently associated with both the diagnostic test result and also with whether the sick individual was treated with ACT. Third, malaria-negative individuals who were incorrectly treated with ACT had lower confidence in the drug than other individuals treated with ACT.

Although this study finds that malaria testing is being commonly used in formal health facilities, and high rates of ACT use for malaria-positive individuals, approximately 50% of individuals who tested negative for malaria were still treated with an ACT. This suggests that either health workers lack confidence in the negative test result, or that they do not have the necessary skills, training or support to confidently provide an alternative diagnosis. This result corresponds with evidence from other clinical contexts of low adherence to a negative test result [13, 14]. Moreover, as in other studies, individuals and caregivers also expressed greater confidence in a malaria positive test result than a negative test result [26, 38], perhaps because a positive result confirms individuals' expectations of having malaria [39, 40]. In the case of RDTs, adherence to the test may increase over time as both health workers and individuals gain exposure to the technology [41, 42]. In some contexts, increased training of health workers, or targeting individuals' malaria knowledge and perceptions has been shown to improve test adherence [43-46].

This is one of a few studies to examine how beliefs about malaria are associated with diagnostic testing and with treatment [23, 47, 48]. The results show that individuals'/caregivers' beliefs about malaria likelihood are associated with the malaria test result, though this is likely to be a combination of differences in beliefs prior to testing and updating of beliefs based on the test result. However, the results also suggest that, regardless of test status, individuals/caregivers were more likely to believe that the illness was malaria when the sick individual was treated with ACT. This may be because being prescribed an ACT is perceived as synonymous with a diagnosis [49] or because treatment reinforces beliefs that the illness was malaria (particularly if the illness resolved following treatment).

Lastly, this study finds that individuals who tested negative and were treated with ACT had lower confidence in effectiveness of the drug than other individuals who were treated with ACT. This suggests that individuals' whose illness did not resolve with ACT concluded that the drugs were not effective in treating malaria. These results coincide with evidence from Tanzania, which suggests that high rates of malaria mis-diagnosis hampers patient learning about ACT effectiveness [50]. It is also possible that respondents interpreted the question about drug effectiveness specifically in terms of treating the current illness (and not malaria more generally) and may have recognized that the ACT they took was not effective for malaria-negative individuals because their illness was not malaria. However, 75% of respondents for malarianegative individuals who were treated with an ACT still believed that it was "likely" or "very likely" that the illness was malaria.

There are several limitations to this study. First, although individuals were visiting a health facility, individual/caregiver confidence in testing may have influenced whether the sick individual was tested for malaria and adherence to the test result. However, there are several pieces of evidence to suggest that the testing and treatment decisions were made primarily by the health worker. First, regardless of test status, more than 84% of individuals obtained ACT either at the health facility or at a pharmacy with a prescription (Additional file 4). This suggests that, in most cases, ACT was prescribed by the health worker. Second, there is no evidence that individuals'/caregivers' confidence in a malaria test result is associated with the probability of being tested (Additional file 5) or with adherence to a negative test result (Additional file 6). It is important to note, however, that confidence in the test was measured after individuals had already sought care for their illness, and testing and treatment may have affected confidence in testing. The survey did not collect information on individual/caregiver beliefs prior to seeking care and, therefore, it is not possible to examine how these beliefs are associated with testing and treatment.

A second limitation is that the study relies on individuals/caregivers' self-reports of their malaria test result, and individuals treated with ACT may have assumed that they tested positive for malaria. However, when the analyses are limited to the 414 (39%) individuals who had a record for their test result (if they reported being tested), and who had the packaging of their ACT observed (if they reported taking ACT) results are similar though the confidence intervals are wide due to the smaller sample size (Additional files 7, 8).

Third, since beliefs about ACT effectiveness were only elicited for individuals treated with ACT, it is not possible to test how confidence in the drug is associated with whether an individual was treated with ACT. They survey also did not collect data on the length of individuals' illness to examine how this correlates with individuals'/ caregivers' beliefs about ACT effectiveness.

Fourth, it is possible that people's definition of malaria is broader than the biomedical definition of an infection that can be detected by a test and treated with ACT [51]. As a result, a person's belief about whether the sick individual's illness was malaria may not necessarily reflect his/her confidence in the test result. However, in a pilot study conducted in the same area, respondents demonstrated awareness of the transmissibility of malaria by mosquitoes and the correct treatment of the illness, suggesting an understanding of the biomedical basis of the disease (unpublished observations).

Lastly, the way people's beliefs about malaria likelihood and beliefs about ACT effectiveness were dichotomized ("very likely" compared to all others) means that the analysis focuses on the degree to which respondents are fully confident in their response or have some uncertainty. Although the results show that respondents' certainty about whether the illness was malaria and beliefs about ACT effectiveness vary by their testing and treatment outcomes, it is not possible to say to what extent these differences in beliefs may influence individuals' future malaria treatment decisions.

Conclusion

The results of this study suggest that health worker nonadherence to negative malaria test results has important implications for individuals' beliefs about their illness and about treatment. Thus, increasing health workers' adherence to malaria treatment guidelines-for example by reinforcing their trust in the test or by offering training and support on management of non-malarial febrile illnesses-would not only directly improve ACT targeting, but may also raise people's confidence in testing and treatment. This could affect whether individuals/caregivers choose to get tested for future illnesses and adhere to the test result, a growing concern as diagnostic testing is expanded to the informal private sector. Further research is needed to understand how individual beliefs about testing and treatment at the end of one illness episode affect treatment behaviors for future illnesses.

Additional files

Additional file 1. Associations between Test Status, ACT Use and Confidence in ACT—Full Model. Table shows logistic regression results of the association between test status and ACT use (Columns 1 and 2) and beliefs about ACT effectiveness (Columns 3 and 4) including the coefficients on the control variables.

Additional file 2. Associations between Malaria Beliefs, Testing, and ACT Use—Full Model. Table shows logistic regression results of the association between both test status and ACT use and beliefs about malaria likelihood for individuals including the coefficients on the control variables.

Additional file 3. Adherence to Test Result by Test Type. Proportion of individuals who took an ACT by test result and by whether they were tested using microscopy or RDT.

Additional file 4. Source of ACT drugs by Test Status. Percentage of individuals who received ACT from each treatment source by their test status.

Additional file 5. Probability of Being Tested by Respondents' Confidence in Testing. Figure shows the proportion of individuals who were tested by respondents' beliefs about the likelihood that a positive test result is correct (Panel A) and beliefs about the likelihood that a negative test result is correct (Panel B). Additional file 6. Probability of ACT Use by Respondents' Confidence in Testing. Figure shows the proportion of individuals treated with an ACT separately by whether they tested positive (Panel A) or tested negative (Panel B) and by respondents' beliefs about the likelihood that such a test result is correct.

Additional file 7. Associations between Test Status, ACT Use, and Confidence in ACT- Individuals with Test Record and ACT Packaging Only. Table shows logistic regression results of the association between test status and ACT use (Columns 1 and 2) and beliefs about ACT effectiveness (Columns 3 and 4) for individuals who had a record of their test result and ACT-takers who showed the packaging of their drug.

Additional file 8. Associations between Malaria Beliefs, Testing, and ACT Use - Individuals with Test Record and ACT Packaging Only. Table shows logistic regression results of the association between both test status and ACT use and beliefs about malaria likelihood for individuals who had a record for their test result and ACT-takers who showed the packaging of their drug.

Authors' contributions

All authors contributed to the development of the study design. DM, and WPO participated in the data collection in Western Kenya from June–November 2015. IS conducted the data analysis and wrote the first draft of the manuscript with significant contributions from all authors. All authors read and approved the final manuscript.

Author details

 ¹ Duke Global Health Institute, Duke University, 310 Trent Drive, Durham, NC 27701, USA.
² Department of Economics, Duke University, Durham, USA.
³ School of Public Health, College of Health Sciences, Moi University, Eldoret, Kenya.
⁴ Duke University Medical Center, Duke University, Durham, USA.

Acknowledgements

We would like to thank Manoj Mohanan and Elizabeth Turner for helpful comments to previous versions of this paper.

Competing interests

The authors declare that they have no competing interests.

Availability of data and materials

The datasets used and/or analyzed during the current study are available from the corresponding author on reasonable request.

Consent for publication

Not applicable.

Ethics approval and consent to participate

The study was reviewed and approved by Moi University Institutional Research and Ethics Committee (Approval Number 0001198) and Duke University Institutional Review Board (Pro00052602). Verbal consent was obtained from all interviewed respondents.

Funding

This study received funding from Award Number R01Al110478 from the National Institute of Allergy and Infectious Diseases. The content is solely the responsibility of the authors and does not necessarily represent the official views of the National Institutes of Health. The funders had no role in study design, data collection, analysis, decision to publish or preparation of the manuscript.

Publisher's Note

Springer Nature remains neutral with regard to jurisdictional claims in published maps and institutional affiliations.

Received: 24 May 2017 Accepted: 10 August 2017 Published online: 22 August 2017

- WHO. World malaria report 2015. Geneva: World Health Organization; 2015. http://www.who.int/malaria/publications/ world-malaria-report-2015/report/en/.
- 2. Bhatt S, Weiss DJ, Cameron E, Bisanzio D, Mappin B, Dalrymple U, et al. The effect of malaria control on *Plasmodium falciparum* in Africa between 2000 and 2015. Nature. 2015;526:207–11.
- Shillcutt S, Morel C, Goodman C, Coleman P, Bell D, Whitty CJM, et al. Cost-effectiveness of malaria diagnostic methods in sub-Saharan Africa in an era of combination therapy. Bull World Health Organ. 2008;86:101–10.
- Basu S, Modrek S, Bendavid E. Comparing decisions for malaria testing and presumptive treatment: a net health benefit analysis. Med Decis Making. 2014;34:996–1005.
- Delavande A. Probabilistic expectations in developing countries. Annu Rev Econ. 2014;6:1–20.
- Lin JT, Juliano JJ, Wongsrichanalai C. Drug-resistant malaria: the era of ACT. Curr Infect Dis Rep. 2010;12:165–73.
- D'Acremont V, Lengeler C, Mshinda H, Mtasiwa D, Tanner M, Genton B. Time To move from presumptive malaria treatment to laboratory-confirmed diagnosis and treatment in African children with fever. PLoS Med. 2009;6:e252.
- Perkins MD, Bell DR. Working without a blindfold: the critical role of diagnostics in malaria control. Malar J. 2008;7:S5.
- Ashley EA, Dhorda M, Fairhurst RM, Amaratunga C, Lim P, Suon S, et al. Spread of artemisinin resistance in *Plasmodium falciparum* malaria. N Engl J Med. 2014;371:411–23.
- 10. White NJ. Antimalarial drug resistance. J Clin Invest. 2004;113:1084–92.
- 11. Amexo M, Tolhurst R, Barnish G, Bates I. Malaria misdiagnosis: effects on the poor and vulnerable. Lancet. 2004;364:1896–8.
- 12. World Health Organization. Guidelines for the treatment of malaria. 2nd ed. Geneva: World Health Organization; 2010.
- Odaga J, Sinclair D, Lokong JA, Donegan S, Hopkins H, Garner P. Rapid diagnostic tests versus clinical diagnosis for managing people with fever in malaria endemic settings. Cochrane Database Syst Rev. 2014;4:CD008998.
- Kabaghe AN, Visser BJ, Spijker R, Phiri KS, Grobusch MP, van Vugt M. Health workers' compliance to rapid diagnostic tests (RDTs) to guide malaria treatment: a systematic review and meta-analysis. Malar J. 2016;15:163.
- Population Services International, ACTwatch. Malaria market trends in Sub-Saharan Africa: 2009–2016. Washington DC: Population Services International and ACTwatch; 2017.
- Poyer S, Shewchuk T, Tougher S, Ye Y, The ACT watch Group, Mann AG, et al. Availability and price of malaria rapid diagnostic tests in the public and private health sectors in 2011: results from 10 nationally representative cross-sectional retail surveys. Trop Med Int Health. 2015;20:744–56.
- Visser T, Bruxvoort K, Maloney K, Leslie T, Barat LM, Allan R, et al. Introducing malaria rapid diagnostic tests in private medicine retail outlets: a systematic literature review. PLoS ONE. 2017;12:e0173093.
- Ansah EK, Narh-Bana S, Affran-Bonful H, Bart-Plange C, Cundill B, Gyapong M, et al. The impact of providing rapid diagnostic malaria tests on fever management in the private retail sector in Ghana: a cluster randomized trial. BMJ. 2015;350:h1019.
- Mbonye AK, Magnussen P, Lal S, Hansen KS, Cundill B, Chandler C, et al. A cluster randomised trial introducing rapid diagnostic tests into registered drug shops in Uganda: impact on appropriate treatment of malaria. PLoS ONE. 2015;10:e0129545.
- Cohen J, Fink G, Maloney K, Berg K, Jordan M, Svoronos T, et al. Introducing rapid diagnostic tests for malaria to drug shops in Uganda: a clusterrandomized controlled trial. Bull World Health Organ. 2015;93:142–51.
- Wongsrichanalai C, Barcus MJ, Muth S, Sutamihardja A, Wernsdorfer WH. A Review of malaria diagnostic tools: microscopy and rapid diagnostic test (RDT). Am J Trop Med Hyg. 2007;77:119–27.
- Mtove G, Hendriksen IC, Amos B, Mrema H, Mandia V, Manjurano A, et al. Treatment guided by rapid diagnostic tests for malaria in Tanzanian children: safety and alternative bacterial diagnoses. Malar J. 2011;10:290.
- Hansen KS, Lesner TH, Østerdal LP. Optimal price subsidies for appropriate malaria testing and treatment behaviour. Malar J. 2016;15:534.
- 24. Ansah EK, Reynolds J, Akanpigbiam S, Whitty CJ, Chandler CI. "Even if the test result is negative, they should be able to tell us what is wrong with

- Cohen J, Cox A, Dickens W, Maloney K, Lam F, Fink G. Determinants of malaria diagnostic uptake in the retail sector: qualitative analysis from focus groups in Uganda. Malar J. 2015;14:89.
- 26. Mbonye AK, Ndyomugyenyi R, Turinde A, Magnussen P, Clarke S, Chandler C. The feasibility of introducing rapid diagnostic tests for malaria in drug shops in Uganda. Malar J. 2010;9:367.
- Laktabai J, Lesser A, Platt A, Maffioli E, Mohanan M, Menya D, et al. Innovative public–private partnership to target subsidised antimalarials: a study protocol for a cluster randomised controlled trial to evaluate a community intervention in Western Kenya. BMJ Open. 2017;7:e013972.
- National Malaria Control Programme (NMCP), Kenya National Bureau of Statistics (KNBS), ICF International. Kenya malaria indicator survey 2015. Nairobi: KNBS; 2016.
- Kioko U, Riley C, Dellicour S, Were V, Ouma P, Gutman J, et al. A crosssectional study of the availability and price of anti-malarial medicines and malaria rapid diagnostic tests in private sector retail drug outlets in rural Western Kenya, 2013. Malar J. 2016;15:359.
- ACT watch Group, Population Services Kenya (PSK). ACT watch study reference document: Republic of Kenya outlet survey 2014. Washington, DC: PSI; 2014.
- Shah JA, Emina JBO, Eckert E, Ye Y. Prompt access to effective malaria treatment among children under five in sub-Saharan Africa: a multicountry analysis of national household survey data. Malar J. 2015;14:329.
- Vialle-Valentin CE, LeCates RF, Zhang F, Ross-Degnan D. Treatment of febrile illness with artemisinin combination therapy: prevalence and predictors in five African household surveys. J Pharm Policy Pract. 2015;8:1.
- 33. Rutebemberwa E, Kallander K, Tomson G, Peterson S, Pariyo G. Determinants of delay in care-seeking for febrile children in eastern Uganda. Trop Med Int Health. 2009;14:472–9.
- 34. Littrell M, Gatakaa H, Evance I, Poyer S, Njogu J, Solomon T, et al. Monitoring fever treatment behaviour and equitable access to effective medicines in the context of initiatives to improve ACT access: baseline results and implications for programming in six African countries. Malar J. 2011;10:327.
- 35. Chuma J, Okungu V, Molyneux C. Barriers to prompt and effective malaria treatment among the poorest population in Kenya. Malar J. 2010;9:144.
- Filmer D, Pritchett LH. Estimating wealth effects without expenditure data–or tears: an application to educational enrollments in states of India. Demography. 2001;38:115–32.
- StataCorp. Stata Statistical Software: release 14. College Station: STata-Corp LP; 2015.
- 38. Altaras R, Nuwa A, Agaba B, Streat E, Tibenderana JK, Martin S, et al. How do patients and health workers interact around malaria rapid diagnostic testing, and how are the tests experienced by patients in practice? A qualitative study in Western Uganda. PLoS ONE. 2016;11:e0159525.
- Chipwaza B, Mugasa JP, Mayumana I, Amuri M, Makungu C, Gwakisa PS. Community knowledge and attitudes and health workers' practices regarding non-malaria febrile illnesses in Eastern Tanzania. PLoS Negl Trop Dis. 2014;8:e2896.
- 40. Chandler Cl, Whitty CJ, Ansah EK. How can malaria rapid diagnostic tests achieve their potential? A qualitative study of a trial at health facilities in Ghana. Malar J. 2010;9:95.
- Thiam S, Thior M, Faye B, Ndiop M, Diouf ML, Diouf MB, et al. Major reduction in anti-malarial drug consumption in Senegal after nation-wide introduction of malaria rapid diagnostic tests. PLoS ONE. 2011;6:e18419.
- Faust C, Zelner J, Brasseur P, Vaillant M, Badiane M, Cisse M, et al. Assessing drivers of full adoption of test and treat policy for malaria in Senegal. Am J Trop Med Hyg. 2015;93:159–67.
- 43. Mbacham WF, Mangham-Jefferies L, Cundill B, Achonduh OA, Chandler CI, Ambebila JN, et al. Basic or enhanced clinician training to improve adherence to malaria treatment guidelines: a cluster-randomised trial in two areas of Cameroon. Lancet Glob Health. 2014;2:e346–58.
- 44. Singlovic J, Ajayi IO, Nsungwa-Sabiiti J, Siribié M, Sanou AK, Jegede AS, et al. Compliance with malaria rapid diagnostic testing by community health workers in 3 malaria-endemic countries of sub-Saharan Africa: an observational study. Clin Infect Dis. 2016;63:S276–82.
- 45. Cundill B, Mbakilwa H, Chandler Cl, Mtove G, Mtei F, Willetts A, et al. Prescriber and patient-oriented behavioural interventions to improve

use of malaria rapid diagnostic tests in Tanzania: facility-based cluster randomised trial. BMC Med. 2015;13:118.

- 46. Modrek S, Schatzkin E, De La Cruz A, Isiguzo C, Nwokolo E, Anyanti J, et al. SMS messages increase adherence to rapid diagnostic test results among malaria patients: results from a pilot study in Nigeria. Malar J. 2014;13:69.
- Maffioli E, O'Meara WP, Turner EL, Mohanan M. Can individuals' beliefs help us understand nonadherence to malaria test results? Evidence from rural Kenya. SSRN Economic Research Initiatives at Duke (ERID) Working Paper No. 243. https://ssrn.com/abstract=2912940.
- Saran I, Cohen J. Disparities between malaria infection and treatment rates: evidence from a cross-sectional analysis of households in Uganda. PLoS ONE. 2017;12:e0171835.
- Chandler CIR, Hall-Clifford R, Asaph T, Pascal M, Clarke S, Mbonye AK. Introducing malaria rapid diagnostic tests at registered drug shops in Uganda: limitations of diagnostic testing in the reality of diagnosis. Soc Sci Med. 2011;72:937–44.
- Adhvaryu A. Learning, misallocation, and technology adoption: evidence from new malaria therapy in Tanzania. Rev Econ Stud. 2014;81:1331–65.
- Pilkington H. Malaria, from natural to supernatural: a qualitative study of mothers' reactions to fever (Dienga, Gabon). J Epidemiol Comm Health. 2004;58:826–30.

Submit your next manuscript to BioMed Central and we will help you at every step:

- We accept pre-submission inquiries
- Our selector tool helps you to find the most relevant journal

() BioMed Central

- We provide round the clock customer support
- Convenient online submission
- Thorough peer review
- Inclusion in PubMed and all major indexing services

Maximum visibility for your research
Submit your manuscript at

www.biomedcentral.com/submit

Terms and Conditions

Springer Nature journal content, brought to you courtesy of Springer Nature Customer Service Center GmbH ("Springer Nature").

Springer Nature supports a reasonable amount of sharing of research papers by authors, subscribers and authorised users ("Users"), for smallscale personal, non-commercial use provided that all copyright, trade and service marks and other proprietary notices are maintained. By accessing, sharing, receiving or otherwise using the Springer Nature journal content you agree to these terms of use ("Terms"). For these purposes, Springer Nature considers academic use (by researchers and students) to be non-commercial.

These Terms are supplementary and will apply in addition to any applicable website terms and conditions, a relevant site licence or a personal subscription. These Terms will prevail over any conflict or ambiguity with regards to the relevant terms, a site licence or a personal subscription (to the extent of the conflict or ambiguity only). For Creative Commons-licensed articles, the terms of the Creative Commons license used will apply.

We collect and use personal data to provide access to the Springer Nature journal content. We may also use these personal data internally within ResearchGate and Springer Nature and as agreed share it, in an anonymised way, for purposes of tracking, analysis and reporting. We will not otherwise disclose your personal data outside the ResearchGate or the Springer Nature group of companies unless we have your permission as detailed in the Privacy Policy.

While Users may use the Springer Nature journal content for small scale, personal non-commercial use, it is important to note that Users may not:

- 1. use such content for the purpose of providing other users with access on a regular or large scale basis or as a means to circumvent access control;
- 2. use such content where to do so would be considered a criminal or statutory offence in any jurisdiction, or gives rise to civil liability, or is otherwise unlawful;
- 3. falsely or misleadingly imply or suggest endorsement, approval, sponsorship, or association unless explicitly agreed to by Springer Nature in writing;
- 4. use bots or other automated methods to access the content or redirect messages
- 5. override any security feature or exclusionary protocol; or
- 6. share the content in order to create substitute for Springer Nature products or services or a systematic database of Springer Nature journal content.

In line with the restriction against commercial use, Springer Nature does not permit the creation of a product or service that creates revenue, royalties, rent or income from our content or its inclusion as part of a paid for service or for other commercial gain. Springer Nature journal content cannot be used for inter-library loans and librarians may not upload Springer Nature journal content on a large scale into their, or any other, institutional repository.

These terms of use are reviewed regularly and may be amended at any time. Springer Nature is not obligated to publish any information or content on this website and may remove it or features or functionality at our sole discretion, at any time with or without notice. Springer Nature may revoke this licence to you at any time and remove access to any copies of the Springer Nature journal content which have been saved.

To the fullest extent permitted by law, Springer Nature makes no warranties, representations or guarantees to Users, either express or implied with respect to the Springer nature journal content and all parties disclaim and waive any implied warranties or warranties imposed by law, including merchantability or fitness for any particular purpose.

Please note that these rights do not automatically extend to content, data or other material published by Springer Nature that may be licensed from third parties.

If you would like to use or distribute our Springer Nature journal content to a wider audience or on a regular basis or in any other manner not expressly permitted by these Terms, please contact Springer Nature at

onlineservice@springernature.com